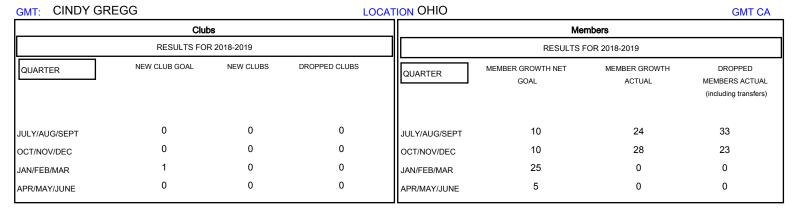
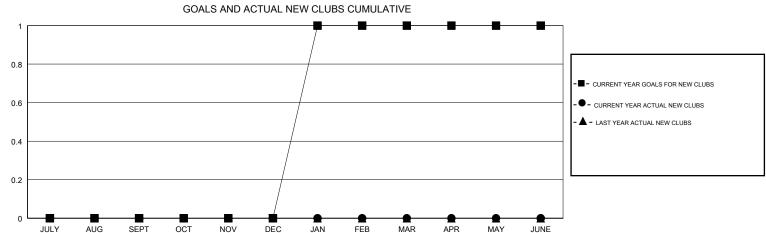


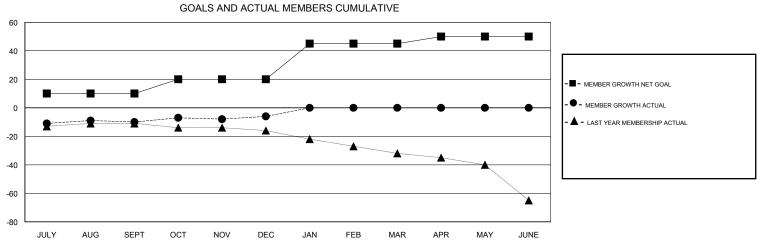
## MONTHLY MEMBERSHIP PROGRESS REPORT

## District 13 OH1

Results as of: 12/31/2018







DROPPED CLUBS: 0  DROPPED MEMBERS		23 CLUBS OF 58 ADDED 1 OR MORE NEW MEMBERS	GENDER DISTRIBU  MALE  FEMALE  Women Percentage Fisca	1,307 (79.02%) 347 (20.98%)	
DECEASED	9	CLICK HERE FOR CUMULATIVE  MEMBERSHIP DATA	TOTAL FAMILY UNIT MEMBERS 2		284
CLUB CANCELLED	0		FAMILY MEMBERS PAYING HALF 14		445
OTHER	47				145
TOTAL	56				